



Complete scalable CCTV management software.

Key Features

- Modular Structure
- Flexible Camera Display
- Video Wall
- Multiple Monitor Support
- Full Frame Rate H.264 Recording with Audio
- Supports up to 255 Video Feeds Per Server
- ActiveX Free Remote View
- PTZ Support including PTZ Tracking
- Joystick Support
- Audio, SMS, EMAIL & FTP Alerts
- iPhone & iPad Applications
- Image Integrity Validation
- Feed Scheduling
- · Pre & Post Event Recording
- iPeg Low Bandwidth Remote View
- USB Camera Support
- IO & Access Control Support
- Capture Card / Frame Grabber Support
- X10 Home Automation
- FTP Image Source Support
- Tripwire Counting & Alerting
- Wrong Direction Alerting
- IO Scheduler
- Remote Event Monitoring
- Access Control Support



iCatcher Console 6 provides a complete scalable CCTV system with motion detection, alerting, remote web interface, simultaneous record & playback, scheduled activity, device control and flexible display options, exceeding the standards you'd expect from a modern digital CCTV system.

Key Features

iCatcher Console is an **open platform** CCTV management application. This means a wide range & mix of devices can be connected including **capture cards**, **IP network cameras** and **video servers**. Even **USB webcams** can be connected.

Motion detection is performed without the need for PIR triggers and external motion detectors, although PIRs can be connected for very noisy environments. Once motion is detected, recording begins. For extra security, iCatcher can record before and after the motion event to ensure you capture everything. Sensitivity controls add an extra level of flexibility.

Digital image storage means that access to stored images is instant, allowing you to playback the footage while still recording. Also included is a loop play feature, to continuously loop the most recent activity features traditional CCTV systems are simply unable to provide.

With digital image storage comes simple yet comprehensive systems for image management. Archiving automatically ensures you retain the right amount of footage. Image integrity checking ensures your footage isn't tampered with and feed management allows you to precisely control the storage of images per camera feed. The **iCatcher Single File Storage** system ensures efficient storage.

i-Catcher Console supports a variety of automation devices such as the outputs of an IP camera, **X10 Home Automation**, **Aviosys PDU's**, **Velleman Relays** and **ADAM controllers**. Connected devices can also be scheduled to operate when required.



Remote View

The flexibility and simplicity of the user interface is available remotely and requires only a web browser for use. No ActiveX controls are required and no software needs be installed. The remote interface provides a full live feed view with digital zoom options and control of PTZ cameras. Multiple live camera views are possible and quality settings to image improve performance are available. Playback is also provided with all the options of the local playback facility and most of Console's configuration can be adjusted through remote administration. All of these features can be protected by user permissions to provide a powerful security system.





System status

Console ... 👝 🔳 🐼

FREE SPACE: 39%

Logout

Configured feeds (6 of 255)

Axis 209FD

☐ B Sensors & Automation

@ Axis 212PT7

Door (Unlocked)
Heater 1 (False)

Heater 2 (False) Left Light (False)

Right Light (Fals

Table Fan (False

Table Light (Fals

W Upright Fan (Fal:

Axis 209FD, 1 (2

M Axis 212PTZ, 1

353 Shedfield, 1 (40)

Scheduler **

1/0 systems

Gallery

🗎 星 Demo Server

axis

axis 2

Genie
M1011 1

□ J HOT

M10112

Buzzer (False)

LED 1 (True)

LED 2 (False)

LED 3 (False) Switch 1 (False)

Switch 2 (False)

Switch 3 (False)

Switch 4 (False)

Bird Table

CopsePTZ

Norwich Still

iDomain

Tripwire counters

STATUS: RUNNTNO

Local console

All cameras

e test

iCatcher Console

Complete scalable CCTV management software.

Supported Hardware

IP Cameras / Video Servers:

- Axis
- Panasonic
- Mobotix
- Sony
- Genie
- ELMO
- Etrovision
- AxxessID
- Grandeye 360
- Aviosys
- Y-Cam
- Pelco
- Bosch
- Vivotek
- + Many More

Capture Cards:

- Euresys
- Viewcast
- Active Silicon
- + Windows WDM Compatible

IO Devices:

- Advantech ADAM 6066
- X10 Devices
- · Aviosys PDU's
- Velleman Relays

Sensors:

- Digi USB Sensors
- RS232 Sensors

Access Control and Environmental monitoring:

- AxxessID
- Genie Sphinx

User Interface

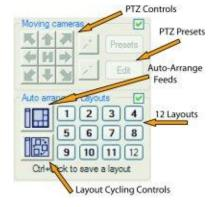
iCatcher Console 6 utilizes a uniquely **flexible graphical user interface** that allows almost any arrangement of cameras on screen. The advanced multi monitor capabilities also allow a video wall of up to 8 monitors per server to be implemented with the standard software at no extra cost.

iCatcher Console provides direct access to camera configuration via a "tree view" as shown to the left. Cameras can be grouped together for easy navigation. The tree view also displays additional features such as sensor lists, plan views and provides access to alert and user settings.

Below the tree view is the **PTZ control** and layout control panels.

The first section contains the controls for moving and zooming the selected PTZ camera, along with buttons for jumping direct to and editing preset positions. Each PTZ camera can also have its own floating PTZ control window.

PTZ control is also possible with a **USB joystick.**



The second section controls the appearance of cameras on-screen and provides for 12 individually customisable layouts. Each layout can be setup manually and saved, enabling **rapid switching between layouts**.

It is also possible to cycle through preset layouts automatically. Each layout can remain on screen for a set time and then cycle to the next customised preset. This provides for a system where a small selection of cameras can be on-screen providing focus, with automatic shifting to a different set after a time period. This is can also be limited to a single monitor, if for example a screen in reception is required to cycle through cameras, but the main security screen is to remain constant.

Lastly, the **Auto-Arrange** facility allows the feeds to be arranged on screen in a "best fit" arrangement to keep the layout tidy.



A Print Screen from iCatcher Console 6 running 18 cameras on a PC with 3 monitors attached. iCatcher's ability to display information on multiple monitors is unrivalled, making the most of CCTV's rarest commodity: screen space.





Complete scalable CCTV management software.

i-Catcher CCTV Solutions

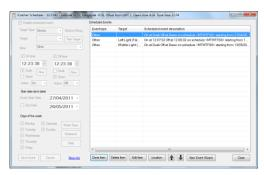
i-Catcher Console is the most functional/cost effective solution for digital CCTV available today.

Using i-Catcher products, you can build advanced CCTV systems using your company's existing I.T. infrastructure, getting the best value from your hardware With over 100,000 investment. licences installed camera worldwide, we are a market leader in this new technology.

iCatcher Scheduler

Home Automation is a breeze with iCatcher Console. An **I/O automation scheduler** is now included at no extra cost.

iCatcher has the ability to schedule your connected automation equipment or mains powered devices. iCatcher can switch on your lights at dusk and switch them off at dawn, or at any time you wish. Also included is the option to simulate occupancy, turning lights and devices on and off, as if vou were there.



Supported automation hardware include, IO ports on IP cameras & video servers, ADAM Controllers, Aviosys PDU's, X10 Home Automation and Velleman USB to RF relay kits.

i-Catcher Events System

iCatcher Console now features a new Events System for central event monitoring!

Events popup automatically from remote iCatcher Console installations, showing you either the live footage as it happens, or a brief recording of the actual event. The events then appear in a list view, for easy access, and can be cleared by the user once viewed or actioned.



- Centrally monitor events from remote iCatcher Console systems
- Monitor the status of remote iCatcher servers
- Show the live footage of an event as it occurs

i-Catcher Smart Client & Video Wall

An essential part of any CCTV system is one or more points to monitor the cameras, and if necessary move PTZ (Pan, Tilt and Zoom) cameras to follow the action. In larger CCTV systems, a video wall is often required, showing many cameras over multiple screens.

iCatcher Smart Client is a client edition of the i-Catcher Console that provides monitoring and limited control facilities for an i-Catcher CCTV system. By making use of the iDomain system,

iCatcher Smart Client can view and control feeds from several iCatcher Console

systems.

iCatcher Smart Client communicates with the Console through the web interface using iDomain, meaning usernames and passwords set on the Console will apply to the Smart Client too.

Any monitoring station can be set up to access the Console with limited abilities as required. A security station, including a video wall, might have full access, where as a monitor on a reception desk may be limited to viewing only.



iCode Systems Limited Units 4 & 5 Grange Farm Business Park Shedfield Southampton IJK

Tel. +44(0)1329 835335 Fax. +44(0)1329 835338

www.icode.co.uk/icatcher





Complete scalable CCTV management software.

iCatcher CCTV Solutions

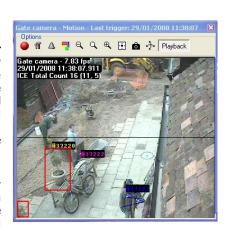
i-Catcher Console is the most functional/cost effective solution for digital CCTV available today.


Using i-Catcher products, you can build advanced CCTV systems using your company's existing I.T. infrastructure, getting the best value from your hardware investment. With over 100,000 camera licences installed worldwide, we are a market leader in this new technology.

iCatcher Analytics

The iCatcher product range features iCatcher Clump Engine motion detection. This new detection method gives you much more information about what is happening in the image and allows us to add advanced analytical functionality. This ICE functionality is performed by the software and not in the camera, enabling you to utilise your existing cameras and maximize your investment.

When using ICE detection, iCatcher knows how many objects are in the image, which direction they came from and which direction they are currently travelling. This enables us to embed some advanced functionality in the standard product.





Motion Maps

iCatcher includes a powerful motion analysis tool called the "Motion Map". When iCatcher is performing motion detection it also records the points on the image where motion has been detected, in the form of a progressive map image. When this image is viewed, the red points show where motion has been detected the most, where as blue points show those areas with the least detected motion.

The motion map system allows you to instantly see an accurate representation of those areas where motion has occurred the most. The example to the above left is at the iCode office, clearly showing the busy path between two of our offices.

This process is widely in **Retail Analytics**. Motion maps show which gondolas and feature ends are busy (Hot) and which are not (Cold). Management can use this information to arrange goods driving customers to the required locations.

Intelligent Masking

Another feature we get from iCatcher's ICE is **intelligent masking**. In order to stop areas of unwanted movement causing false alerts most CCTV software solutions employ a masking technology, which prevents their system seeing the unwanted areas of the image. This involves the user selecting an area (often multiple areas) of the image to define areas where you do not want motion detection to occur.

The image above right shows a mask placed over a swaying bush. Conventional CCTV systems would ignore everything that occurs behind this mask.

iCatcher has an intelligent masking ability that works much better than the simple masking employed by other systems. The ICE intelligent mask allows you to still ignore the areas you want to mask from false alarms but it will still **track moving objects** through the masked areas.

The image on the right shows on object that originated from outside the mask is still being tracked and recorded as it passes through the masked off area.





iCode Systems Limited Units 4 & 5 Grange Farm Business Park Shedfield Southampton

Tel. +44(0)1329 835335 Fax. +44(0)1329 835338

www.icode.co.uk/icatcher





Complete scalable CCTV management software.

iCatcher CCTV Solutions

iCatcher Console is the most functional/cost effective solution for digital CCTV available today.

Using iCatcher products, you can build advanced CCTV systems using your company's existing I.T. infrastructure, getting the best value from your hardware investment. With over 200,000 camera licences installed worldwide, we are a market leader in this new technology.

Mobile Remote Viewing

iCatcher Console also includes an optimised web view for the **Apple iPhone™**. Featuring an intuitive, easy to use design, you can now have the same camera and IO control from i-Catcher on the move.

iPhone users are automatically redirected to the iPhone interface whenever you access the remote view. You can login and view your cameras remotely, pan tilt and zoom or even turn the lights off from the palm of your hand!

Also included as standard is the ability to playback recordings. You can easily jump to motion events via the usual timeline showing peaks in activity.

For standard mobile phones without Java support, a basic mobile web view is provided.





iCatcher Console 5 is also compatible with our dedicated iPhone Applications, iCatcher Go and iCatcher Pro and our iPad Application, iCatcher HD.

Available from the Apple **App Store**, iCatcher Pro and iCatcher HD is designed for high speed remote viewing and playback of iCatcher Console, control of PTZ cameras and IO control (automation) on your Apple iPhone or iPod Touch.

Included as standard are remote IO control, Sensor and PTZ support. Integrating X10 or ADAMS Controllers into iCatcher Console gives you full home or office automation from the palm of your hand.

iCatcher Go is a simple live viewing application for your iCatcher Console machine or IP cameras from your iPhone or iPod Touch

iPeg

iPEG (i-Catcher Priority Encoded Grouping) is a streaming video protocol that has been in development for over 2 years and is unique to the iCatcher CCTV system. It is a protocol optimised for the delivery of streaming video from CCTV applications over speed-limited connections such as broadband.

The design goal was to deliver video to remote iCatcher viewers at double the speed that was possible with earlier versions of iCatcher and we are pleased to say this goal has been surpassed.

iPEG uses an encoder that is part of the built-in web server of iCatcher. The encoder analyses the video requested and only sends out those parts of the image that need to be updated at the web view. The Java applet decodes the iPEG data and restores the video. As smaller amounts of data are transmitted, **less bandwidth** is used resulting in a **higher frame rate** and smoother display update.

Minimum System Requirements:

Intel Dual Core or higher (or equivalent)
Microsoft Windows XP, Vista or Windows 7,8, 10
Internet Connection required for remote viewing and / or alerting

For server calculations please visit: http://www.icode.co.uk/icatcher/support/server.html

To learn more about i-Catcher and solutions that can be built using iCatcher technology, talk to your local iCatcher Partner or give us a call on +44(0)1329 835335.

